

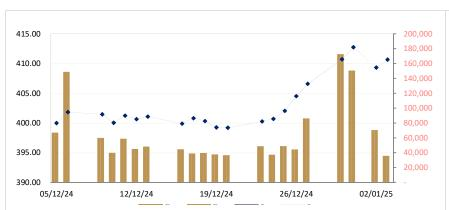
INVESTMENT RESEARCH WEEKLY BUSINESS NEW 03 JANUARY 2025

Tel: (855) 23 999 966 / 723 388 / 015 723 388 / 012 840 125 / E-MAIL: INFO@ACLEDASECURITIES.COM.KH

CAMBODIA SECURITIES EXCHANGE: MARKET SUMMARY

Index /	Previous Day	Open	Closing	Change	% Change	From Liste	d till Today	Volume	Value (KHR)
Companies			entinge	/o enunge	High	Low			
Index	409.32	409.68	410.67	1.35	▲0.33	662	398	35,859	184,269,390
PPWSA	6,340	6,300	6,340	0	0.00	8,100	6,100	3,758	23,691,740
GTI	2,080	2,060	2,070	-10.	▼0.48	4,180	2,000	9,706	20,008,940
РРАР	13,800	13,900	13,860	60.	▲0.43	18,300	12,000	47	652,000
PPSP	2,160	2,170	2,160	0	0.00	2,590	1,990	700	1,514,760
PAS	11,740	11,740	11,780	40.	▲0.34	14,280	10,620	403	4,740,940
ABC	7,340	7,340	7,420	80.	▲ 1.09	11,600	6,760	14,915	110,026,020
PEPC	2,420	2,380	2,420	0	0.00	3,400	2,030	744	1,772,290
DBD	2,030	2,050	2,030	0	0.00	2,470	1,980	584	1,196,820
JSL	3,420	3,420	3,420	0	0.00	6,080	2,210	236	800,280
CAMGSM	2,420	2,430	2,420	0	0.00	3,630	2,260	2,382	5,768,360
MJQE	2,080	2,060	2,070	-10.	▼0.48	2,550	2,000	9,706	20,008,940

CSX DAILY STOCK INDEX (Last 30 Days)



Securities News

Business & Economic News

CAMBODIA: Pepper exports to China expected to surge in 2025

Cambodian pepper exports to China are set to experience a significant surge in 2025 as numerous exporting firms are ramping up their efforts to penetrate the Chinese market. The protocol agreement on exporting pepper to China has boosted Cambodia's pepper industry and provided a significant market for pepper farmers, said Mak NY, President of Pepper and Spices Federation (CPSF). Cambodia has recently exported some pepper to the Chinese market for the first time in 2024, and a number of firms are working to make more exports of the commodity to China, Ny said. Speaking to Khmer Times, Ny said, "Pepper exports are expected to increase further in 2025, as Chinese and Cambodian exporting companies are currently

Listed Companies											
PWSA	Phnom Penh Water Supply Authority										
Industry	Water Utility										
GTI	Grant Twins Int. (Cambodia) Plc.										
Industry	Apparel Clothing										
PPAP	Phnom Penh Autonomous Port.										
Industry	Port Services										
PPSP	Phnom Penh SEZ PLC.										
Industry	SEZ Developer										
PAS	Sihanouk Ville Autonomous Port.										
Industry	Port Services										
ABC	ACLEDA Bank										
Industry	Financial										
PEPC	PESTECH Cambodia										
Industry	Power										
DBD	DBD Engineering PLC										
Industry	Construction and Engineering										
JSL	JS Land PLC.										
Industry	Condo Developer										
CGSM	CAMGSM Plc.										
Industry	Telecommunications										
MJQE	MENGLY J. QUACH EDUCATION PLC										
Industry	Education										

working together to boost pepper exports to the Chinese market. The CPSF is optimistic that Cambodia's pepper exports will continue to grow in the coming years, as pepper production in other countries sees a decline, he said. Cambodia's pepper market from 2024 to 2030 will continue to improve, meaning the price of pepper will be maintained at more than KHR 24,000 (approximately \$6) per kilogram because the supply of pepper has not increased significantly while demand has increased every year," he said. Figures from the Ministry of Commerce showed that in the first 11 months of 2024, pepper exports to the international market reached more than \$34 million, an increase of nearly 150 % compared to the same period last year, which was only \$13 million. The factor that has caused Cambodia's pepper exports to grow so rapidly is that demand for pepper in importing countries has increased, while pepper production in major exporting countries has decreased, causing global pepper stocks to decline, according to the CPSF. The decline in pepper supply on the international market has pushed the price of Cambodian pepper this year to more than 25,000 riels per kilogram, double the price last year, Ny said. Currently, pepper grown on nearly 7,000 hectares with an average yield of over 18,000 tons, according to the Ministry of Agriculture, Forestry and Fisheries report. Vietnam is the biggest market for the country's pepper. Besides, Cambodia also exports Geographical Indication (GI) pepper from Kampot province mostly to the European Union countries.

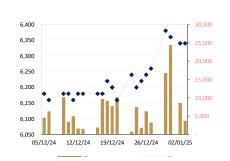
CAMBODIA: Cashew export to surge in 2025, focus on European markets

The cashew nut exports expected to increase significantly in 2025, with a focus on the European market, a senior official of the Cashew nuts Association of Cambodia (CAC) told Khmer Times. Approximately 6,000 stores in France have begun selling Cambodian cashews in the first phase. Vice President of the CAC Suy Kokthean said, "I am fully confident that cashew exports will increase significantly in 2025, as the factories now operating are large-scale facilities with the capacity to produce for export. As a result, overall exports in the cashew sector will experience substantial growth in 2025."He said that the European Community (EC) offers many incentives to promote the export of cashew products, and Cambodia has actively participated in exhibitions in Paris with great enthusiasm to display its products. Regarding the Vietnamese market, Kokthean said that Cambodia still maintains contacts and focuses on it because Vietnam is the largest country that buys raw cashews from Cambodia at good prices. "We continue to maintain relations with Vietnam to sell raw cashew nuts, as Cambodia has not yet reached its full capacity to process them. The next target market is China, as many Chinese investors have recently approached us to purchase both raw and processed cashew nuts," Kokthean emphasised. In addition, CAC has been working diligently with private companies, focusing on the European market. Specifically, the association has collaborated closely with sellers from Turkey and expects to expand its presence in the Turkish market next year. The association's representatives and sales teams in Turkey. According make this possible to CAC, Cambodia produced 850,000 tons of cashew nuts so far this year, up 26.8 % and exported 815,000 tons of cashew nuts, up 31 percent. However, exports to Vietnam remained stagnant at 793,453 tons. Minister of Commerce Cham Nimul during the closing ceremony of the 'Summaries the Work Result of Ministry of Commerce (MoC) in 2024 and the Work Direction for 2025', said that the ministry has continued negotiations to open new markets by pursuing trade agreements, expanding regional, bilateral, and multilateral agreements, and signing Memorandums of Understanding (MoU) with key partner countries. She highlighted that to promote exports and expand the potential of Cambodian products in international markets, the ministry has launched an export service center to provide market information, export procedures, and connect suppliers with buyers. Nimul added that this initiative has facilitated the signing of MoUs between the private and private sectors to promote the export of Cambodian products such as rice, dried mangoes, and cashew nuts to the European Union (EU) market, particularly France and the Netherlands. "I would also like to inform you that the agreements were implemented in an initial 6,000 locations in France, which is the first phase, and the second phase will be to expand to thousands more locations in the European Union," said Nimul. She noted that recently, the ministry facilitated the signing of two MoU including Cashew Nut Association of Cambodia (CAC) with Cambodia Hotel Association (CHA), and Cambodia Cashew Federation (CCF) with Cambodia Hotel Association (CHA) at MoC. Under these agreements, the Cambodian Hotel Association (CHA) will place orders for the next three years, with a demand of 250 tons per year.

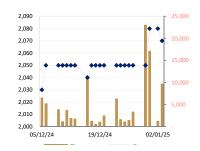
CAMBODIA: Entry pass sales to Angkor surges as tourism rebound

Angkor Archaeological Park, the most attractive tourism landscape in the Kingdom, received 1.02 million foreign tourists last year, a year-on-year increase of 28.27 percent, from 798,069, a report from the Angkor Enterprise overseeing the Angkor Entrance Pass Sales, showed yesterday. The entry pass sale revenue rose by 28.57 % to \$47.82 million, read the report. In December alone, 125,349 foreign tourists visited the park, generating revenues of \$5.91 million, a year-on-year increase of 27.81 percent and 27.21 %, respectively. Tourists from the United States topped the list of visitors, followed by the UK, France, China, South Korea, Japan,

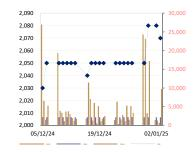
PWSA Daily Stock Price



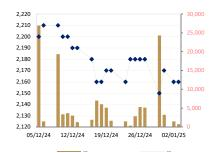
GTI Daily Stock Price



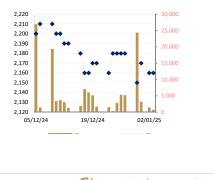
PPAP Daily Stock Price



PPSP Daily Stock Price



PAS Daily Stock Price



The securities firmagen2coin trust See important disclosures at the end of this report

Germany, Australia, Vietnam and India, the report added. The growth of Angkor entry sales reflected that Cambodia's tourism sector is on a strong recovery path, said Ministry of Tourism's Secretary of State and representative Top Sopheak. Speaking to Khmer Times, Sopheak said, "Despite the figures of foreign tourists at Siem Reap province having not reached the pre-Covid pandemic level, these figures reflect a steady recovery of the tourism sector. The entrance fee for one-day visit to the park is \$37; a three-day visit costs \$62 and a weeklong visit \$72.To facilitate tours of international tourists, the Angkor Enterprise has installed automatic ticket machines for one-day entry pass, facilitating tourists who visit the Angkor Park for one day no longer need to line up to buy tickets as before. All ticket machines are available in three locations. Connecting direct flights and better airport facilities have contributed to facilitating tourists to the cultural province of Siem Reap, Sopheak said. "The Ministry of Tourism, and relevant parties have closely worked together to promote tourism, creating new products, and facilitating tours to foreign tourists," he said. For 3-day and 7-day Angkor tickets, tourists are required to buy tickets at the Angkor Enterprise. Situated in northwest Siem Reap province, the 401-square-km Angkor Archaeological Park is home to 91 ancient temples, which built from the ninth to the 13th centuries. The Park, inscribed on the World Heritage List of the United Nations Educational, Scientific and Cultural Organization (UNESCO) in 1992, is the most popular tourist destination in the Southeast Asian country.

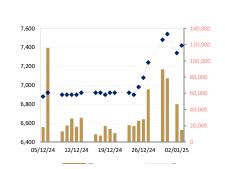
CAMBODIA: Cambodia's economy is projected to grow by 6.3% in 2025

As Cambodia ushers in 2025, its economic outlook reflects a mix of steady progress and high aspirations. As outlined in its medium-term public finance framework, the government forecasts an economic growth rate of approximately 6.3% for 2025. According to reports, Cambodia's Gross Domestic Product (GDP) expected to reach around \$51.39 billion in 2025. The GDP per capita projected to increase to \$2,924, a notable rise from \$2,713 in 2024. This growth will be drive by key sectors such as industry, services, and agriculture. The industrial sector anticipated to grow by 8.6%, fueled by the continued expansion of garment manufacturing and non-garment production. Global demand and Cambodia's strategic "Footwear and Bag Development Strategy 2022-2027", will support the garment sector's growth. Non-garment production will benefit from increased exports and government support for small and medium enterprises (SMEs). The food and beverage-manufacturing sector is also set to expand, while the construction industry, despite a slight slowdown due to reduced foreign investment and lower housing construction, remains a vital contributor to growth. The service sector projected to grow by 5.6%, with significant contributions from tourism, hospitality, real estate, transportation, finance, and information technology. The tourism industry, in particular expected to benefit from a rise in both domestic and international visitors, driven by initiatives like the "Siem Reap Tourism Master Plan 2021-2035" and the "Visit Siem Reap Year 2024." The agricultural sector, though modest in its contribution expected to grow by 1.3% in 2025. In addition to government projections, regional and global financial institutions have expressed optimism about Cambodia's economic trajectory. The Asian Development Bank (ADB) predicts improved growth in 2025 compared to 2024, while other major lenders foresee Cambodia achieving a 6% growth rate, with inflation remaining stable at around 2%. The World Bank's latest projections, however, are slightly less optimistic. In its October report on economic growth in East Asia and the Pacific, it estimates Cambodia's 2025 growth at 5.4%, an improvement of 0.1% over 2024.

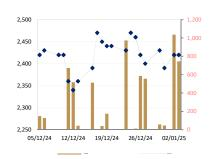
CAMBODIA: Minimum wage for 2025 keeping Cambodia competitive in attracting investments, says economic expert

The minimum wage of \$208 for workers in the garment, textile, footwear, and travel goods sectors implemented starting in January 2025.Ky Sereyvath, senior economist and Director of the Institute of China Studies at the Royal Academy of Cambodia believes that the 2025 minimum wage is reasonable and keeps Cambodia competitive in the international market. He explained that the 2025 minimum wage aligned with the global economic situation and Cambodia's investment environment. "The \$208 figure is a level that ensures Cambodia remains competitive in attracting investment, similar to other countries with industrial sectors comparable to Cambodia's. This means that the minimum wage is neither excessively high nor too low when compared to those countries," he said. Ky Sereyvath observed that given the current economic situation, the Cambodian government's decision to maintain the minimum wage increase for 2025 reflects the government's concern for the welfare of workers. However, he also warned that if the wage were set too high without corresponding productivity growth, it could result in Cambodia losing its competitive edge, affecting foreign investment flows. However, he praised the government for consistently considering the wellbeing of workers by improving wages and other benefits. He highlighted that focusing on worker productivity and wages is crucial to ensure sustainable investment and high competitiveness. He hopes that productivity in Cambodia, along with investment levels, will continue to improve, enabling the government to further increase the minimum wage for workers. Ministry of Labor and Vocational Training representative Katta Orn said the garment,

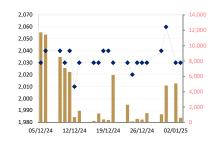
ABC Daily Stock Price



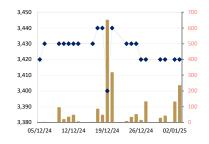
PEPC Daily Stock Price



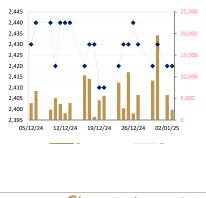
DBD Daily Stock Price



JSL Daily Stock Price



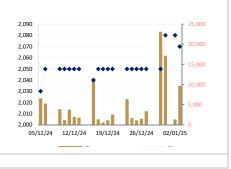
CAMGSM Daily Stock Price



The securities firmagenBootn trust See important disclosures at the end of this report

textile, footwear, and travel goods industries are Cambodia's largest foreign exchange earners, with approximately 1,300 factories and branches employing around 840,000 workers, mostly women. Orn noted that the number of factories has grown from 64 in 1997, employing 80,000 workers, to over 44,000 factories in 2024, while wages have increased from \$40 in 1997 to \$204 in 2024.

MJQE Daily Stock Price



Historical Data from 19/ December /2024 to 03/ January / 2024

Date	Index/Stock	Open	High	Low	Close	Change	Δ (%)	Volume	Value (mil. KHR)	Value (\$)*	Mar. Cap. (mil. KHR)
	Index	409.68	410.93	409.29	410.67	1.35	▲0.33%	33,475	170,172,150	42,543	10,995,260
	PPWSA	6,300	6,360	6,300	6,340	0.00	0.00%	3,758	23,691,740	5,922.94	551,410
	GTI	2,060	2,070	2,060	2,070	-10.00	▼0.48%	9,706	20,008,940	5,002.24	82,800
	PPAP	13,900	13,900	13,840	13,860	60.00	▲ 0.43%	47	652,000	163.00	286,685
03/01/25	PPSP	2,170	2,180	2,160	2,160	0.00	0.00%	700	1,514,760	378.69	155,250
	PAS	11,740	11,780	11,740	11,780	40.00	▲0.34%	403	4,740,940	1,185.24	1,010,394
	ABC	7,340	7,420	7,320	7,420	80.00	▲ 1.08%	14,915	110,026,020	27,506.51	3,214,070
	PEPC	2,380	2,430	2,380	2,420	0.00	0.00%	744	1,772,290	443.07	181,367
	DBD	2,050	2,050	2,030	2,030	0.00	0.00%	584	1,196,820	299.21	13,117
	JSL	3,420	3,420	3,390	3,420	0.00	0.00%	236	800,280	200.07	87,928
	CAMGSM	2,430	2,430	2,420	2,420	0.00	0.00%	2,382	5,768,360	1,442.09	4,741,436
	MJQE	2,060	2,070	2,060	2,070	-10.00	▼0.48%	9,706	20,008,940	5,002.24	670,803
	Index	412.54	412.54	408.96	409.32	3.43	▲0.83%	71,234	452,493,390	113,123	10,305,639
	PPWSA	6,300	6,360	6,300	6,340	-20.00	▼0.31%	8,585	54,129,380	13,532.35	551,410
	GTI	2,080	2,080	2,060	2,080	0.00	0.00%	1,303	2,703,220	675.81	83,200
	PPAP	13,840	13,840	13,660	13,800	-40.00	▼0.28%	591	8,138,360	2,034.59	285,444
	PPSP	2,170	2,170	2,160	2,160	-10.00	▼0.46%	1,457	3,161,140	790.29	155,250
02/01/25	PAS	11,760	11,760	11,560	11,740	180.00	▲ 1.55%	1,105	12,925,040	3,231.26	1,006,963
	ABC	7,520	7,520	7,320	7,340	-200.00	₹2.65%	46,367	343,122,680	85,780.67	3,179,417
	PEPC	2,410	2,500	2,380	2,420	30.00	▲ 1.25%	1,034	2,565,960	641.49	181,367
	DBD	2,030	2,030	2,020	2,030	0.00	0.00%	1,161	2,356,380	589.10	13,117
	JSL	3,430	3,440	3,430	3,440	10.00	▲0.29%	87	299,070	74.77	88,442
	CAMGSM	2,420	2,450	2,410	2,430	10.00	▲0.41%	9,544	23,092,160	5,773.04	4,761,029
	MJQE	2,040	2,050	2,030	2,050	10.00	▲0.49%	1,306	2,660,700	665.18	664,322
	Index	410.94	414.06	409.73	412.75	2.03	▲ 0.49%	135,654	816,420,510	204,105	10,379,348
	PPWSA	6,300	6,380	6,220	6,360	-20.00	▼0.31%	24,389	153,524,780	38,381.20	553,149
	GTI	2,060	2,080	2,040	2,080	30.00	▲ 1.46%	17,142	35,375,060	8,843.77	83,200
	РРАР	13,840	13,900	13,840	13,840	0.00	0.00%	239	3,315,040	828.76	286,272
	PPSP	2,150	2,170	2,140	2,170	20.00	▲ 0.93%	3,243	6,976,770	1,744.19	155,969
31/12/24	PAS	11,600	11,600	11,320	11,560	0.00	0.00%	150	1,729,520	432.38	991,524
	ABC	7,480	7,760	7,460	7,540	60.00	▲ 0.80%	78,554	590,883,200	147,720.80	3,266,049
	PEPC	2,430	2,430	2,380	2,390	-40.00	▼1.64%	45	107,550	26.89	179,119
	DBD	2,020	2,040	2,010	2,020	-10.00	▼0.49%	11,275	22,847,170	5,711.79	13,052
	JSL	3,440	3,500	3,440	3,500	50.00	▲1.44%	155	538,070	134.52	89,985
	CAMGSM	2,440	2,440	2,420	2,430	-10.00	▼0.40%	462	1,123,350	280.84	4,761,029
	MJQE	2,040	2,050	2,030	2,050	0.00	0.00%	1,563	3,194,000	798.50	664,322
	Index	407.21	412.98	406.75	410.72	4.13	▲ 1.02%	174,340	953,819,610	238,455	10,355,716
	PPWSA	6,320	6,500	6,280	6,380	120.00	▲ 1.91%	16,753	106,211,280	26,552.82	554,889
	GTI	2,050	2,060	2,030	2,050	0.00	0.00%	23,100	47,068,060	11,767.02	82,000
	РРАР	13,580	13,860	13,580	13,840	260.00	▲ 1.91%	790	10,860,320	2,715.08	286,272
30/12/24	PPSP	2,190	2,190	2,120	2,150	-30.00	▼1.37%	24,319	52,237,670	13,059.42	154,531
30/12/24	PAS	11,420	11,560	11,420	11,560	140.00	▲ 1.22%	2,642	30,340,920	7,585.23	991,524
	ABC	7,240	7,600	7,240	7,480	240.00	▲ 3.31%	89,220	663,108,860	165,777.22	3,240,059
	PEPC	2,320	2,490	2,320	2,430	30.00	▲ 1.25%	58	141,390	35.35	182,116
	DBD	2,060	2,060	2,060	2,060	0.00	0.00%	276	568,560	142.14	13,311
	JSL	3,490	3,500	3,480	3,500	0.00	0.00%	1,375	4,797,260	1,199.32	89,985
	CAMGSM	2,430	2,440	2,420	2,430	-10.00	▼0.40%	15,807	38,485,290	9,621.32	4,761,029
	MJQE	2,040	2,040	2,030	2,040	0.00	0.00%	4,637	9,423,340	2,355.84	661,081

Profix 1.80 <th1.80< th=""> 1.80 1.80 <</th1.80<>			6.0.10									
mp mp< mp< <t< td=""><td></td><td>PPWSA</td><td>6,240</td><td>6,260</td><td>6,200</td><td>6,260</td><td>20.00</td><td>▲ 0.32%</td><td>3,289</td><td>20,460,200</td><td>5,115.05</td><td>544,452</td></t<>		PPWSA	6,240	6,260	6,200	6,260	20.00	▲ 0.32%	3,289	20,460,200	5,115.05	544,452
mp mp<												
MA MA U MA MA<												
Net Sector Sector <td></td>												
PFC Q-00												
PP S200 S												
N.												
Meg Lang Lang <thlang< th=""> <thlang< th=""> <thlang< th=""> <thlan< td=""><td></td><td>JSL</td><td>3,430</td><td>3,440</td><td>3,390</td><td>3,440</td><td>10.00</td><td>▲ 0.29%</td><td>1,034</td><td>3,518,150</td><td>879.54</td><td>88,442</td></thlan<></thlang<></thlang<></thlang<>		JSL	3,430	3,440	3,390	3,440	10.00	▲ 0.29%	1,034	3,518,150	879.54	88,442
Peri Alds Alds <t< td=""><td></td><td>CAMGSM</td><td>2,420</td><td>2,440</td><td>2,420</td><td>2,440</td><td>20.00</td><td>▲ 0.82%</td><td>241</td><td>583,360</td><td>145.84</td><td>4,780,622</td></t<>		CAMGSM	2,420	2,440	2,420	2,440	20.00	▲ 0.82%	241	583,360	145.84	4,780,622
PNYA 6.20 6.30 6.30 6.30 8.012 6.30 9.377.80 99.44.11 6.307 V12124 7.00		MJQE	2,030	2,050	2,030	2,050	10.00	▲ 0.49%	1,775	3,613,250	903.31	664,322
		Index	402.65	404.92	402.55	404.52	2.48	▲ 0.62%	57,263	293,681,020	73,420	10,187,206
PMP 1.00 1.000 1												
PPP J.18 J.18 J.20 J.20 <th< td=""><td></td><td></td><td></td><td></td><td></td><td></td><td></td><td></td><td></td><td></td><td></td><td></td></th<>												
92/1274 PMS 11.46 <th< td=""><td></td><td></td><td></td><td></td><td></td><td></td><td></td><td></td><td></td><td></td><td></td><td></td></th<>												
Aff 7,00 <th< td=""><td>26/12/24</td><td></td><td></td><td></td><td></td><td></td><td></td><td></td><td></td><td></td><td></td><td></td></th<>	26/12/24											
FPC 2,30 2,30 2,30 2,30 2,30 2,30 3,30 3,31,37 3,31,30 3,31,31 3,31,31 8 3,00 3,40												
PD 2.00 2												
bit 3400 3400 3400 3400 3400 3400 3400 3440 3440 3440 3440 3440 3440 3440 3440 3440 3440 3440 3440 3440 3440 3450 3457 345733 345733 345733 345733												
CANCOM 2,00 2,00 2,00 2,00 1,040 7,074 7,030 4,553 4,000 NUM 0,02.5 0,02.6 0,02.6 0,02.6 0,00 0,00 1,00 0,000<												
Mode ines 2,904 2,904 2,904 0,00 0,009 0,707 19,817,800 49,933 40,244 40,244 Indes 42,02												
Index 402.62 402.62 309.89 402.04 1.33 A02.34 44.554 243.548.470 60.897 10.02.002 PPOKA 6.200 5.200 2.000 A02.374 11.84 11.346.200 2.679.07 99.09.0 PPOKA 13.440 13.440 13.440 13.440 13.440 13.543.00 13.543.00 13.543.00 13.543.00 13.543.00 13.543.00 13.543.00 13.543.00 13.543.00 13.543.00 13.543.00 13.553.00 13.543.50 13.543.50 13.543.50 13.543.50 13.543.50 13.543.50 13.543.50 13.543.50 13.543.50 13.543.50 13.543.50 13.543.50 13.543.50 13.543.50 13.543.50 13.543.50 13.543.50 13.543.50 13.543.50 13.553.50 13.543.50 13.553.50 13.553.50 13.553.50 13.553.50 13.553.50 13.553.50 13.553.50 13.553.50 13.553.50 13.553.50 13.553.50 13.553.50 13.553.50 13.553.553.50 13.555.553.50 13.555.553.50 13.555.555.555.555.												
Phy Phy <td></td>												
Phy Phy <td></td>												
PPAP 13.40 13.40 13.40 13.40 0.000 0.000 238 1716.20 4293 2271737 25/12/4 11380 11380 11380 11380 11380 0.000 0.000 2261 6144.00 15580 55583 PAS 11380 11380 11380 0.000 40.00 40.00 4568 103.255.00 25.657.3 97.97.07 AGC 6.000 2.000 2.000 2.000 2.000 40.00 40.00 10.00 4.000 10.00 5.000 5.000 3.000 3.000 10.00 4.001 4.001 4.001 4.001 4.001 4.001 4.001 4.000 4.000 4.000 4.000 4.000 1.		PPWSA	6,260	6,260	6,200	6,220	20.00	▲0.32%	1,854	11,516,280	2,879.07	540,973
P59 2,100 2,100 2,100 2,100 0,000 0,000 2,201 1,515.90		GTI	2,050	2,050	2,040	2,050	0.00	0.00%	1,108	2,269,990	567.50	82,000
23/12/4 9x5 11.300 11.300 11.300 11.300 11.300 11.300 11.300 11.300 11.300 11.300 11.300 11.300 11.300 11.300 11.300 11.300 11.300 11.301 11.311 11.311 11.311 13.31.311 34.34.30 4.84.6 11.331 100 2.000 <t< td=""><td></td><td>PPAP</td><td>13,440</td><td>13,440</td><td>13,400</td><td>13,400</td><td>0.00</td><td>0.00%</td><td>128</td><td>1,716,120</td><td>429.03</td><td>277,170</td></t<>		PPAP	13,440	13,440	13,400	13,400	0.00	0.00%	128	1,716,120	429.03	277,170
PAS 11.40 11.80 11.80 11.80 0.00 0.009 988 12.468.00 2.566.73 999.370 PEC 2.00 2.00 2.80 2.600 10.00 V0.495 13 182.488.00 45.203 33.347 PEC 2.00 2.000 2.000 2.000 2.000 2.000 2.000 3.000 1.007 1.0181.140 1.84.30 3.65.0 3.81 3.81 3.80 3.81 3.80<	25/12/24				2,170	2,180	0.00	0.00%		6,143,600		
PFC 2,700 2,300 2,300 2,400 1,300 70,405 113 34,200 8,86 134,465 BB 2,080 2,080 2,080 2,080 1,000 4,023 2,101 1,0543 2,105 1,0543 2,105 3,770 6,87,700 CMMSSM 2,430 2,400 2,400 2,000 0,000 0,00% 2,127 7,702,220 1,77,30 6,66,081 Index 400.71 42,30 400.0 400.71 4,52 2,00,472,20 5,0,05 5,10,05 5,10,07 5,20,00 PMSA 5,200 2,200 2,200 2,000	23/12/24	PAS	11,340	11,380	11,240	11,360	0.00	0.00%	908	10,266,900	2,566.73	
DBD 1200 2200 2200 2200 2200 2000 4000 40.28% 101.4 21.81.540 5.95.33 11.31.11 JSL 0.405 2.430 2.430 2.440 2.400 0.000 40.00% 2.22 7.922.20 1.73.55 4.761.03 MQE 2.040 2.040 2.040 2.040 0.000 0.00% 1.376 2.792.20 5.0.105 5.0.00 5.0.016												
ISI 55.00 54.00 2												
AMSSM 2,400 2,400 2,400 2,400 2,400 2,400 2,400 2,400 2,400 2,400 2,400 2,400 2,400 2,400 2,400 3,101 3,101 3,100 2,000,21,400 5,100 3,101 Index 6,240												
MRE 2,440 2,430 2,330 2,400 4,007 4,071 4,007 4,071 4,007 4,071 4												
Index 400.71 402.11 400.00 400.71 0.45 A.0.11% 34,560 200,423,240 50,106 10,027,319 PWVSA 6,240 6,220 6,180 6,200 40.00 V0.64% 7,504 46,508,640 11,627,16 539,234 GT 2,040 2,050 2,040 2,050 0.009 16,81 337,390 843,35 82,000 PSP 2,150 2,180 2,150 2,180 2,000 A.027% 332 722,550 180,64 156,688 PAS 11,360 11,300 11,300 11,300 40,074 44 136,642,02 33,662.3 26,688 97,370 A&C 6,300 10,560 6,200 6,900 70,000 12,654,84 1 2,470 <td< td=""><td></td><td></td><td></td><td></td><td></td><td></td><td></td><td></td><td></td><td></td><td></td><td></td></td<>												
PWISA 6.200 6.200 6.200 4.000 V.0.64% T.504 4.6508,640 11.627.16 V.0.64% PRAP 13.60 13.600 13.600 13.600 13.600 13.600 13.600 13.600 13.600 13.60 13.600 13.60												
PAP 1,00 2,00 2,00 3,00 1,000 1,051 3,373,38 843,35 820,00 PAPA 13,00 13,00 13,00 40,00 40,29 88 1,183,50 255,9 20,154 PAP 13,00 13,00 11,30 20,00 40,27 323 27,05 26,68 49,370 PAP 13,00 10,89 10,80 2,00 4,007 14,64,44 3,662,36 2,938,83 PEPC 2,070 2,070 2,070 2,000 4,055 368 763,00 10,057 3,383,85 4,052 PEPC 2,070 2,070 2,000 4,045 5,039 10,00 3,013 4,023 4,023 1,039 1,039 1,033 4,023 1,039 1,039 1,033 4,023 1,039 1,039 1,033 4,023 1,031 1,039 1,031 1,039 1,031 1,031 1,031 1,031 1,031 1,031 1,031 1,031		Index	400.71	402.51	400.00	400.71	0.45	0.11 %	54,500	200,423,240	50,100	10,027,319
PAP 1,00 2,00 2,00 3,00 1,000 1,051 3,373,38 843,35 820,00 PAPA 13,00 13,00 13,00 40,00 40,29 88 1,183,50 255,9 20,154 PAP 13,00 13,00 11,30 20,00 40,27 323 27,05 26,68 49,370 PAP 13,00 10,89 10,80 2,00 4,007 14,64,44 3,662,36 2,938,83 PEPC 2,070 2,070 2,070 2,000 4,055 368 763,00 10,057 3,383,85 4,052 PEPC 2,070 2,070 2,000 4,045 5,039 10,00 3,013 4,023 4,023 1,039 1,039 1,033 4,023 1,039 1,039 1,033 4,023 1,039 1,039 1,033 4,023 1,031 1,039 1,031 1,039 1,031 1,031 1,031 1,031 1,031 1,031 1,031 1,031		PPWSA	6,240	6.280	6,180	6,200	-40.00	▼0.64%	7,504	46,508,640	11.627.16	539.234
PAP 13,60 13,60 13,40 44.00 V<0.299 8.8 1,183,50 29.58 27.170 PAP 7,150 7,150 7,160 7,150 7,216 7,1												
24/12/4 PSP 2,150 2,180 2,180 2,000 4,02% 332 72,550 180.64 156.688 PAS 11,300 11,300 11,300 11,300 41,300 40,378 19,490 10,66,700 70,888,825 PEPC 2,470 2,470 2,470 2,470 2,400 40,000 40,588 71,300 10,3469,420 33,663,35 2,638,825 DBD 2,900 2,000 2,070 2,000 40,500 40,588 71,000,000 2,030 2,030 40,000 40,585 10,00,80 3,013,35 4,721,844 MCR 2,040 2,040 2,040 40,000 40,475 5,233 12,053,00 30,13,35 4,721,844 MCR 2,040 2,040 40,020 40,025 5,233 12,053,00 30,13,35 4,721,844 MCR 2,120 5,11 5,000 5,027 5,227 5,223 1,205,11 5,330 30,333 5,727 5,229 4,242,200		РРАР		13,600	13,400		-40.00	▼0.29%			295.89	
PAS 11.30 11.30 11.30 11.30 11.30 20.00 ×0.078 91.90 10.06.70 70.288.825 PEPC 2.470 2.470 2.470 2.470 2.470 2.470 2.470 2.070 2.000 V0.955 3.68 773.010 10.05 13.357 DBD 2.900 2.000 2.000 V0.955 3.68 773.010 3.03 3.68.38 3.68.38 3.68.38 3.68.38 3.68.38 3.68.38 3.66.38 4.721,844 MOE 2.040 2.040 2.040 4.000 V0.485 7.555 15.455.300 3.68.38 6.66.081 Index 39.91 40.20 3.946 400.26 1.00 V0.485 7.555 15.455.300 3.66.35 5.62.91 1.003.32 3.62.35 3.62.35 3.62.35 3.62.35 3.62.35 3.62.35 3.62.35 3.62.35 3.62.35 3.62.35 3.62.35 3.62.35 3.62.35 3.62.35 3.62.35 3.62.35 3.62.35 3.		PPSP			2,150		20.00	▲ 0.92%		722,550	180.64	
PFPC 2,470 2,470 2,470 4,000 1,1648 1 2,470 0,620 1,13,375 DBD 2,090 2,090 2,070 2,000 4,0558 2088 763,010 120,075 8288 763,010 120,075 838,000 CAMGSM 2,410 2,400 2,400 2,400 4,010 4,0118 5,000 12,053,400 3,013,35 4,721,844 MQE 2,040 2,040 2,040 2,040 1,000 4,0138 5,000 3,013,35 3,853,85 666,081 Index 3991 40.01 399.4 40.02 1,000 4,0278 52,292 276,686,690 69,217 1,093,559 PMSA 6,180 6,180 6,180 6,000 4,0278 6,310 4,210,01 1,210,51 52,292 2,76,686,690 6,2170 2,82,00 3,2272,53 2,820,00 PPMSA 1,130 1,400 1,400 4,000 4,029 1,493,400 1,210,51 53,53,53	24/12/24	PAS	11,360	11,360	11,340	11,360	20.00	▲ 0.17%	94	1,066,720	266.68	974,370
DBD 2,090 2,000 2,000 40,000 40,800 40,000		ABC	6,900	10,680	6,900	6,900	-20.00	▼0.28%	19,490	134,649,420	33,662.36	2,988,825
Isl 3,460 3,460 3,450 2,000 3,003,35 3,033,35 4,721,840 MQE 2,000 2,000 2,000 2,000 4,000 4,027% 5,252 2,76,868,690 3,013,35 4,721,840 Index 3,999,3 4,020 2,000 4,027% 5,252 2,76,868,690 3,217 1,003,559 PMSA 6,180 6,280 6,180 1,340 1,340 4,000 4,02% 3,663 8,02,11 1,20,51 5,52,50 PPA 1,340 1,340 1,120 1,120 1,100 4,00% 5,744 6,510,320 1,62,76 8,92,79,748 PPF 2,170 2,170 2,100 2,000 0,00% 2,626 3,45,650 3,52,73 5,92,73 3,92,97,48		PEPC	2,470	2,470	2,470	2,470	40.00	▲ 1.64%	1	2,470	0.62	185,114
CAMGSM2,4102,4202,4002,4002,40010.00A0.41%5,00312,053,4003,013,354,721,844MIDE2,0402,0402,04010.00V0.48%7,58515,455,3903,863.856661.081Index399.91402.01399.46400.21.00V0.48%7,5815,455,3903,863.85669,2171,0093,559PPWSA6,1806,28080.00-1.02%52,227276,866,6901,210.51542,713GTI2,0401,34013,4001,34040.00-0.02%6,33112,999,0003,227.252,202PPSP13,40013,40011,30040.00-0.02%6,33112,999,0003,227.252,2072,207PPSP2,1702,1702,1602,100-1.00-0.02%6,33112,999,0003,227.252,2022,207,98PPSP11,30011,30011,30040.00-0.02%6,33112,999,0003,227.252,2022,207,98AS11,30011,30011,30011,30040.00-0.02%14,49965,104,32016,275.082,297,488PPSP2,1702,1702,1002,09010.00-0.04%12,42965,143,2015,254.992,997,488JL2,0002,0001,0034,02%11,93011,93013,4013,4010.002,04614,249,8062,629.415,554.99JL2,0002,0002,0001,00		DBD	2,090	2,090	2,070	2,070	-20.00	▼0.95%	368	763,010	190.75	13,375
MIQE 2,040 2,040 2,040 2,030 2,030 40.00 40.00 40.00 7,583 15,455,390 3,863.85 661,011 Index 399.1 40.01 399.4 400.26 1.06 4.027* 52,292 276,868,09 69,217 10,093,559 PPWSA 6,180 6,280 6,180 6,280 2,050 0.00 6,031 12,090,00 3,227.25 82,000 PPAP 13,400 13,400 13,400 40.00 4.029 366 4,953,320 1,238.33 2,777.98 PPSP 2,170 2,100 2,160 2,160 2,160 4.000 4.039 3644 150.04 16,276.04 16,276.04 15,279 2,997,488 PPSP 1,300 11,300 11,300 11,300 11,300 12,001 4.039 50,247 2,997,600 599.7 2,997,488 PFC 2,430 2,430 2,430 4.000 4.049 51,417 5,343,560 2,089.24 <td< td=""><td></td><td>JSL</td><td>3,460</td><td>3,460</td><td>3,450</td><td>3,450</td><td>-20.00</td><td>▼0.57%</td><td>29</td><td>100,080</td><td>25.02</td><td>88,700</td></td<>		JSL	3,460	3,460	3,450	3,450	-20.00	▼0.57%	29	100,080	25.02	88,700
Index 399.91 402.01 399.46 400.26 1.06 A.0.27% 52.292 276,868,690 69,217 10,093,559 PPWSA 6.180 6.280 6.180 6.240 80.00 A.129% 776 4,842,020 1,210.51 542,713 GTI 2.040 2.050 2.030 2.050 0.00 0.00% 6.331 12,909,000 3,227.25 82.000 PPAP 13,480 13,480 13,440 40.00 A.029% 369 4.953,320 1,238.33 277,998 PPS 2,170 2,170 2,160 -10.00 V.0.46% 1.479 3.208,430 802.11 155,250 ASC 6.920 6,900 6,900 6,900 6,920 0.00 0.00% 2.0500 142,499,860 35,524.97 2.997,488 PEPC 2,430 2,530 2,430 2,400 2,000 0.00% 1,424 9,519,360 7.88,84 4380,620 JSL 3,440 3,520 3,440		CAMGSM	2,410	2,420	2,400	2,410	10.00	▲0.41%	5,003	12,053,400	3,013.35	4,721,844
PPWSA 6,180 6,280 6,240 80.00 4,129% 776 4,84,200 1,2101 5,242,713 23/12/4 FPWSA 6,180 5,260 2,030 2,050 2,020 2,020 3,227,25 8,2020 PPAP 1,340 1,340 1,340 1,340 4,000 4,029% 6,363 12,990,000 1,22,83 2,77,98 PPSP 1,130 1,130 1,130 1,130 4,000 4,029% 5,744 6,51,04,320 16,276.08 9,77,958 PAS 1,130 1,130 1,130 4,000 4,035% 5,744 65,104,320 16,276.08 9,72,55 ABC 6,920 2,430 2,430 2,430 1,000 4,040% 2,080 142,499,800 35,524.97 2,997,488 JBDD 2,530 2,430 2,430 2,400 2,000 4,040% 1,245 3,436,69 59,27 1,382,11 JBDD 2,530 2,100 2,430 2,040 2,400		MJQE	2,040	2,040	2,030	2,040	-10.00	▼0.48%	7,585	15,455,390	3,863.85	661,081
GTI 2,040 2,050 2,030 2,050 0.00 0.00% 6,331 12,09,000 3,227.25 82,000 PPAP 13,480 13,480 13,400 13,400 40.00 $A0.29\%$ 369 4,953,320 1,238.33 277,998 PPSP 2,170 2,160 2,160 10.00 $V0.4\%$ 1,479 3,208,400 802.11 1155,250 PAS 11,300 11,300 11,300 6,900 6,000 0.00% 2,600 142,49860 35,24.97 2,997,488 PEPC 2,430 2,530 2,430 2,430 10.00 V0.40% 972 2,397,600 55,24.97 182,116 DBD 2,090 2,010 2,070 2,090 0.00 0.00% 1,652 3,436,960 859.24 13,505 JSL 3,440 3,470 2,010 4.00% 2,426 8,358,360 2,099.99 4,763 13,602 Index 3,440 3,470 2,010 4.02%		Index	399.91	402.01	399.46	400.26	1.06	▲ 0.27%	52,292	276,868,690	69,217	10,093,559
GTI 2,040 2,050 2,030 2,050 0.00 0.00% 6,331 12,09,000 3,227.25 82,000 PPAP 13,480 13,480 13,400 13,400 40.00 $A0.29\%$ 369 4,953,320 1,238.33 277,998 PPSP 2,170 2,160 2,160 10.00 $V0.4\%$ 1,479 3,208,400 802.11 1155,250 PAS 11,300 11,300 11,300 6,900 6,000 0.00% 2,600 142,49860 35,24.97 2,997,488 PEPC 2,430 2,530 2,430 2,430 10.00 V0.40% 972 2,397,600 55,24.97 182,116 DBD 2,090 2,010 2,070 2,090 0.00 0.00% 1,652 3,436,960 859.24 13,505 JSL 3,440 3,470 2,010 4.00% 2,426 8,358,360 2,099.99 4,763 13,602 Index 3,440 3,470 2,010 4.02%												
PPAP13,48013,48013,40013,40040,000A0.29%3694,953,3201,238.33277,998PSP2,1702,1702,1602,160-10.0070.46%1,4793,208,430802.11155,500PAS11,30011,34011,26011,34040.00A0.35%5,74465,104,32016,276.0890,277,654ABC6,9206,9406,9206,9006,9006,90070,00%9722,397,06035,624.972,997,488PBD2,0302,0302,0302,09070.00%70.40%9722,397,660855.241132,11DBD2,0302,0302,0302,0000.00%2,4268,358,660855.2413,505JSL3,4403,2503,4403,4700.000.00%2,4268,358,6602,085.953,89,214MDE2,0402,0503,4402,05010.0040.82%11,94329,159,5607,289.444,780,622MDE2,0402,0502,05010.0040.04%2,5105,111,8001,277.95664,322PMSA6,2606,1606,160-40.0040.05%1,0175663,019,40015,754.96535,755GTI2,0402,0502,0500.0040.06%1,01751,363,119.001,264.203,505.95PPAP13,40013,40013,40040.0040.05%1,6773,639,190909.801,554.96PPAP <td< td=""><td></td><td></td><td></td><td></td><td></td><td></td><td></td><td></td><td></td><td></td><td></td><td></td></td<>												
PSP2,1702,1702,1602,160-10.00V0.46%1,4793,208,4308802.111802.111155,250PAS11,30011,30011,34011,26011,34040.00A0.35%5,74465,104,32016,276.08972,654ABC6,9206,9206,9006,9200.000.00%20,6001142,499,86035,624.972,997,488PEPC2,4302,5302,4302,4302,0900.000.00%1,6523,436,960859.24118,216DBD2,0902,1002,0702,0900.000.00%1,6523,436,960859.2413,505JSL3,4403,5203,4402,0402,0402,0402,0402,0402,0402,0402,0402,040MOQE2,0402,4602,4802,05040.49%2,5105,111,8001,27.95664,322Index9,91141.34399.1399.20.0640.49%2,51051,118,001,57.946535,755GTI2,0402,0506,1606,160-40.00V0.64%10,17563,019,84015,54.96535,755GTI2,0402,0502,0302,0500.000.00%2,5245,145,2901,265.3232,000PPAP13,40013,40013,40010,4000.00%1,6773,631,91,60015,5642,673.041,015,54620/12/24PPAP13,40011,30011,80011,800 <td></td>												
23/12/24 PAS 11,300 11,340 11,260 11,340 40.00 A.0.35% 5,744 65,104,320 16,276.08 972,654 ABC 6,920 6,940 6,900 6,920 0.00 0.00% 20,600 142,499,860 35,624.97 2,997,488 PEPC 2,430 2,530 2,430 2,430 2,090 0.00 0.00% 1,622 3,436,960 859.24 13,505 DBD 2,090 2,000 2,090 0.00 0.00% 2,426 8,383,80 2,089.99 89,214 CAMGSM 2,420 2,400 2,400 2,400 2,400 40.82% 11,943 29,159,360 7,289.84 4,780,622 MIQE 2,040 2,050 2,030 2,050 10.00 4 0.49% 2,510 5,111,800 1,27.95 664,322 Index 399.01 401.34 399.01 2,050 0.00 0.00% 2,510 15,014,320 15,754,96 535,755 GT1 <th< td=""><td></td><td></td><td></td><td></td><td></td><td></td><td></td><td></td><td></td><td></td><td></td><td></td></th<>												
A8C 6,920 6,940 6,900 6,920 0.000 20,000 142,499,860 35,624.97 2,997,488 PEPC 2,430 2,530 2,430 2,430 -10.00 ▼0.40% 972 2,397,060 599.27 182,116 DBD 2,090 2,010 2,070 2,090 0.00 0.00% 1,652 3,436,960 859.24 13,505 JSL 3,440 3,520 3,440 3,470 0.00 0.00% 2,426 8,358,360 2,089,59 89,214 CAMGSM 2,420 2,400 2,400 2,400 2,010 40.02 1,043 29,159,360 7,289.44 4,780,622 MQE 2,040 2,050 2,050 10.00 4.049% 2,510 1,1800 1,277.95 664,322 Index 39.91 401.4 399.01 39.02 0.06 4.02% 5,145,290 1,26.32 82,000 PPWSA 6,260 6,160 6,160 9.000 0.00% <t< td=""><td>23/12/24</td><td></td><td></td><td></td><td></td><td></td><td></td><td></td><td></td><td></td><td></td><td></td></t<>	23/12/24											
PEPC 2,430 2,530 2,430 2,430 -10.00 V0.40% 972 2,397,060 599.27 182,116 DBD 2,090 2,100 2,070 2,090 0.00 0.00% 1,652 3,436,960 859.24 13,505 JSL 3,440 3,520 3,440 3,470 0.00 0.00% 2,426 8,358,360 2,089.59 89,214 CAMGSM 2,420 2,460 2,400 2,400 2,010 4.0.82% 11,943 29,159,360 7,289.84 4,780,622 MIQE 2,040 2,050 10.00 4.0.49% 2,510 5,111,800 1,277.95 664,322 Index 399.01 401.34 399.01 399.20 0.06 4.0.02% 36,196 190,483,870 47,621 10,111,371 PMSA 6,260 6,260 6,160 70.00 70.64% 10,175 663,019,840 1,286.32 82,000 20/12/4 PPAP 3,400 1,3400 1,400 0.												
DBD 2,090 2,100 2,070 2,090 0.00 0.00% 1,652 3,436,690 859.24 13,505 JSL 3,440 3,520 3,440 3,470 0.00 0.00% 2,426 8,358,360 2,089.59 89,214 CAMGSM 2,420 2,400 2,400 2,440 20.00 A.082% 11,943 29,159,360 7,289.84 4,780,622 MIQE 2,040 2,050 2,050 10.00 A.049% 2,510 5,111,800 1,277.95 6664,322 Index 399.01 401.34 399.01 399.20 0.06 A.02% 36,196 190,483,870 47,621 10,111,371 PPWSA 6,260 6,160 40.00 4.00% 2,524 5,145,290 1,286.32 82,000 PPAP 13,400 13,400 13,400 13,400 13,400 10,005 6,674 5,145,290 1,286.32 82,000 20/12/2 PPSP 13,400 1,040 2,170 0												
ISL 3,440 3,520 3,440 3,470 0.00 0.00% 2,426 8,358,60 2,089,59 89,214 CAMGSM 2,420 2,460 2,400 2,400 2,000 4.0.82% 11,943 29,159,360 7,289,84 4,780,622 MIQE 2,040 2,050 2,050 10,00 4.0.49% 2,510 5,111,800 1,277.95 664,322 Index 399,01 401.34 399.01 30.01 30.01 30.01 30.01 30.01 30.01 30.01 30.01 30.01 30.01 30.01 30.01												
CAMGSM 2,420 2,460 2,400 2,440 20.00 ▲0.82% 11,943 29,159,360 7,289.84 4,780,622 MIQE 2,040 2,050 2,030 2,050 10.00 ▲0.49% 2,510 5,111,800 1,277.95 664,322 Index 399.01 401.34 399.01 399.02 0.06 ▲0.02% 36,196 190,483,870 47,621 10,111,371 PPWSA 6,260 6,260 6,160 6,160 -40.00 ▼0.64% 10,175 663,019,840 15,754.96 535,755 GTI 2,040 2,050 2,050 0.00% 0.00% 2,524 5,145,290 1,286.32 82,000 20/12/24 PPAP 13,400 13,400 13,400 13,400 0.00 0.00% 848 11,366,700 2,841.68 2,777,10 20/12/24 PPSP 2,170 2,160 2,170 0.00 0.00% 1,677 3,639,190 909.80 15,569 PAS 11,300												
MIQE 2,040 2,050 2,050 2,050 10.00 ▲0.49% 2,510 5,111,800 1,277.95 6664,322 Index 399.01 309.01 30.01 30.01 30.01 30.01 30.01 30.01 30.01 30.01 30.01 30.01 30.01 30.01 30.01 30.01 30.												
Index 399.01 401.34 399.01 399.20 0.06 ▲0.02% 36,196 190,483,870 47,621 10,111,371 PPWSA 6,260 6,260 6,160 -40.00 ▼0.64% 10,175 63,019,840 15,754.96 535,755 GTI 2,040 2,050 2,030 2,050 0.00 0.00% 2,524 5,145,290 1,286.32 82,000 PPAP 13,400 13,400 13,400 0.00 0.00% 848 11,366,700 2,841.68 277,170 20/12/24 PPSP 2,170 2,180 2,160 2,170 0.00 0.00% 16,677 3,639,190 909.80 155,969 PAS 11,300 11,280 11,840 40.00 ▲0.35% 947 10,692,160 2,673.04 1,015,540 ABC 6,900 6,920 6,020 0.00 0.00% 10,831 74,950,240 18,737.56 2,997,488 PEPC 0 2,440 2,440 0.00 0												
PPWSA 6,260 6,260 6,160 6,160 40.00 ▼0.64% 10,175 63,019,840 11,575.96 535,755 GTI 2,040 2,050 2,030 2,050 0.000 2,524 5,145,290 1,286.32 82,000 PPAP 13,400 13,400 13,400 13,400 13,400 0.000 848 11,366,000 2,841.68 2,771,00 20/12/2 PPSP 2,170 2,180 2,160 2,170 0.000 1,677 3,639,190 909.80 155,969 PAS 11,300 11,280 11,840 40.00 A .035% 947 10,692,160 2,673.04 1,015,50 ABC 6,900 6,900 6,900 6,900 6,900 6,900 0.00% 10,831 74,950,240 18,737.56 2,997,488 PEPC 0 2,440 2,400 0.00% 0.00% 6,074 12,707,130 3,176.78 13,1569 JSL 3,500 3,500 3,500 0.00<												
GTI 2,040 2,050 2,050 2,050 0.00 0.00% 2,524 5,145,290 1,286.32 82,000 PPAP 13,400 13,400 13,400 13,400 13,400 13,400 0.00% 0.00% 848 11,366,700 2,841.68 2,77,70 20/12/2 PPSP 2,170 2,180 2,160 2,170 0.00 0.00% 1,677 3,639,190 909.80 155,969 PAS 11,300 11,280 11,840 40.00 A .035% 947 10,692,160 2,673.04 1,015,540 ABC 6,900 6,900 6,900 6,900 6,900 6,900 1,284 2,900 10,831 74,950,240 18,737.56 2,997,488 PEPC 0 2,440 2,400 0.00% 0.00% 10,831 74,950,240 18,737.56 2,997,488 DBD 2,909 2,100 0.00% 0.00% 6,074 12,707,130 3,176.78 13,569 JSL 3,500 <td></td>												
PPAP 13,400 13,400 13,400 13,400 13,400 13,400 0.000 848 11,366,700 2,841.68 2,77,70 20/12/2 PPSP 2,170 2,180 2,160 2,170 0.000 16,677 3,639,190 909.80 155,969 PAS 11,300 11,300 11,280 11,840 40.00 A .035% 947 10,692,160 2,673.04 1,015,540 ABC 6,900 6,900 6,900 6,900 6,900 6,920 0.00% 10,831 74,950,240 18,737.56 2,997,488 PEPC 0 2,440 2,440 0.00% 0.00% 0.0 0.00 0.00% 12,871,50 3,17.57 2,997,488 DBD 2,909 2,100 0.00% 0.00% 6,074 12,070,130 3,176.78 13,569 JSL 3,500 3,500 0.00% 0.00% 1,282 4,522,000 1,130.50 89,985		PPWSA	6,260	6,260	6,160	6,160	-40.00	▼0.64%	10,175	63,019,840	15,754.96	535,755
20/12/24 PPSP 2,170 2,180 2,160 2,170 0.00 0.00% 1,677 3,639,190 909.80 155,969 PAS 11,300 11,300 11,280 11,840 40.00 A .035% 947 10,692,160 2,673.04 1,015,540 ABC 6,900 6,900 6,900 6,900 6,900 6,900 0,000 10,831 74,950,240 18,737.56 2,997,488 PEPC 0 2,440 2,440 0.000 0.00% 0 0.00 0.000 12,873,163 3,176.78 13,566 DBD 2,090 2,100 0.00 0.00% 6,074 12,707,130 3,176.78 13,569 JSL 3,500 3,500 3,500 0.00 0.00% 1,222 4,522,000 1,130.50 89,985	20/12/24	GTI	2,040	2,050	2,030	2,050	0.00	0.00%	2,524	5,145,290	1,286.32	82,000
PAS 11,300 11,200 11,280 11,840 40,00 ▲0.35% 947 10,692,160 2,673.04 1,015,540 ABC 6,900 6,940 6,900 6,900 6,900 6,900 6,900 2,440 0.000 10,831 74,950,240 18,737.56 2,997,488 PEPC 0 2,440 2,440 0.000 0.00% 0.0 0.00 0.000 0.000 0.000 12,873.56 2,997,488 DBD 2,090 2,440 2,440 0.000 0.00% 6,074 12,707,130 3,176.78 13,569 JSL 3,500 3,500 3,500 3,500 0.00% 0.00% 1,292 4,522,000 1,130.50 89,985		РРАР	13,400	13,420	13,400	13,400	0.00	0.00%	848	11,366,700	2,841.68	277,170
ABC 6,900 6,900 6,900 6,900 6,900 6,900 0,000 10,831 74,950,240 18,737.56 2,997,488 PEPC 0 2,440 2,440 2,440 0.000 0.00% 0 0 0.000 18,737.56 2,997,488 DBD 2,090 2,100 2,090 2,100 0.000 6,074 12,707,130 3,176.78 13,569 JSL 3,500 3,500 3,500 3,500 3,500 0.000 0.00% 1,292 4,522,000 1,130.50 89,985		PPSP	2,170	2,180	2,160	2,170	0.00	0.00%	1,677	3,639,190	909.80	155,969
PEPC 0 2,440 2,440 2,440 0.00 0.00% 0 0 0.00 182,866 DBD 2,090 2,100 2,000 2,100 0.00% 6,074 12,707,130 3,176.78 13,569 JSL 3,500 3,500 3,500 3,500 0.00 0.00% 1,222 4,522,000 1,130.50 89,985		PAS	11,300	11,300	11,280	11,840	40.00	▲ 0.35%	947	10,692,160	2,673.04	1,015,540
DBD 2,090 2,100 2,090 2,100 0.000 6,074 12,707,130 3,176.78 13,569 JSL 3,500 3,500 3,500 3,500 0.00 0.00% 1,222 4,522,000 1,130.50 89,985		ABC	6,900	6,940	6,900	6,920	0.00	0.00%	10,831	74,950,240	18,737.56	
JSL 3,500 3,500 3,500 3,500 0.00 0.00% 1,292 4,522,000 1,130.50 89,985												
		000	2 000	2 100	2 090	2 100	0.00	0.00%	6 074	12,707,130	3.176.78	13,569
CAMGSM 2,430 2,430 2,420 2,430 0.00 0.00% 1,828 4,441,320 1,110.33 4,761,029												
		JSL	3,500	3,500	3,500	3,500	0.00	0.00%	1,292	4,522,000	1,130.50	89,985

The securities firm 2000 trust | See important disclosures at the end of this report

	MJQE	2,050	2,050	2,040	2,050	0.00	0.00%	4,035	8,240,880	2,060.22	664,322
	Index	401.08	401.08	399.26	399.26	1.06	▲ 0.26%	63,978	252,750,720	63,188	10,108,786
	PPWSA	6,260	6,360	6,180	6,200	-20.00	▼0.32%	7,798	48,527,960	12,131.99	539,234
	GTI	2,050	2,050	2,040	2,050	0.00	0.00%	1,093	2,231,850	557.96	82,000
	PPAP	13,400	13,400	13,300	13,400	20.00	▲ 0.14%	67	892,760	223.19	277,170
	PPSP	2,180	2,180	2,140	2,170	10.00	▲ 0.00%	5,121	11,040,380	2,760.10	155,969
19/12/24	PAS	11,220	11,260	11,220	11,260	40.00	▲ 0.35%	635	7,127,820	1,781.96	965,792
	ABC	6,900	6,920	6,880	6,920	20.00	▲ 0.28%	15,949	110,087,060	27,521.77	2,997,488
	PEPC	2,440	2,440	2,350	2,440	-10.00	▼0.40%	174	424,200	106.05	182,866
	DBD	2,070	2,090	2,060	2,080	20.00	▲ 0.97%	22,691	46,782,980	11,695.75	13,440
	JSL	3,730	3,730	3,680	3,680	70.00	▲ 1.93%	94	346,510	86.63	94,613
	CAMGSM	2,440	2,460	2,440	2,450	0.00	0.00%	10,356	25,289,200	6,322.30	4,800,214
	MJQE	2,050	2,050	2,040	2,050	10.00	▲ 0.49%	13,270	27,079,390	6,769.85	664,322

Source: Data from CSX, and Compiled by ACS *Exchange Rate: USD1=KHR 4,000

DISCLAIMER

ALL RESEARCH based on material compiled from data considered reliable at the time of writing. However, information and opinions expressed will be subject to change at short notice, and no part of this report is to be construed as an offer or solicitation of an offer to transact any securities or financial instruments whether referred to herein or otherwise. We do not accept any liability directly or indirectly that may arise from investment decision-making based on this report. The company, its directors, officers, employees and/or connected persons may periodically hold an interest in the securities mentioned.

All Rights Reserved. No part of this publication may be used or re-produced without expressed permission from ACLEDA SECURITIES PLC.

ACLEDA IN GROUP

ACLEDA BANK PLC.

HEADQUARTERS

61,PreahMonivong Blvd., SangkatSrahChork,
Khan Daun Penh, Phnom Penh, Kingdom of Cambodia.
P.O. Box: 1149
Tel: (855) 23 998 777 / 430 999
Fax: (855) 23 998 666 / 430 555
E-mail: acledabank@acledabank.com.kh
Website: www.acledabank.com.kh
SWIFT: ACLBKHPP

ACLEDA UNIVERSITY OF BUSINESS

HEADQUARTERS

Address: #1397, Phnom Penh-Hanoi Friendship Blvd., Phum Anlong Kngan, Sangkat Khmuonh,Khan Saensokh, Phnom Penh, Kingdom of Cambodia P. O. Box: 1149 Tel: + 855 (0)15 900 457 / 10 900 537 / 15 600 410 E-mail: info@aub.edu.kh Website: www.aub.edu.kh

ACLEDA BANK PLC.

CASH SETTLEMENT, SECURITIES REGISTRAR, SECURITIES TRANSFER, AND PAYING AGENT

HEADQUARTERS

61,PreahMonivong Blvd., SangkatSrahChork,
Khan Daun Penh, Phnom Penh, Kingdom of Cambodia.
P.O. Box: 1149
Tel: (855) 23 998 777 / 430 999
Fax: (855) 23 998 666 / 430 555
E-mail: acledabank@acledabank.com.kh
Website: www.acledabank.com.kh
SWIFT: ACLBKHPP

ACLEDA INSTITUTE OF BUSINESS

HEADQUARTERS

Address: #1397, Phnom Penh-Hanoi Friendship Blvd., Phum Anlong Kngan, Sangkat Khmuonh,Khan Saensokh, Phnom Penh, Kingdom of Cambodia P. O. Box: 1149 Tel: + 855 (0)23 881 790 / 999 944 E-mail: info@acleda-aib.edu.kh Website: www.acleda-aib.edu.kh

ACLEDA BANK LAO LTD.

HEADQUARTERS

#398, Corner of Dongpalane and Dongpaina Road, Unit 20, Phonesavanh
Neua Village, Sisattanak District, Vientiane Capital, Lao PDR. P.O. Box: 1555 Hotline :1800
Tel: +856 (0)21 264 994 / 264 998 Fax: +856 (0)21 264 995 / 219 228
E-mail: acledabank@acledabank.com.la Website: www.acledabank.com.la SWIFT: ACLBLALA

ACLEDA MFI MYANMAR CO., LTD.

HEADQUARTERS

#186(B), ShweGonTaing Road, Yae Tar Shae Block, Bahan Township, Yangon Region,
The Republic of the Union of Myanmar. Tel: (+95-1) 559 475 / 552 956
Website: www.acledamfi.com.mm